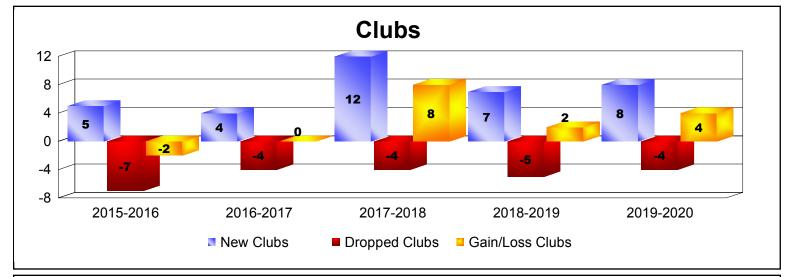
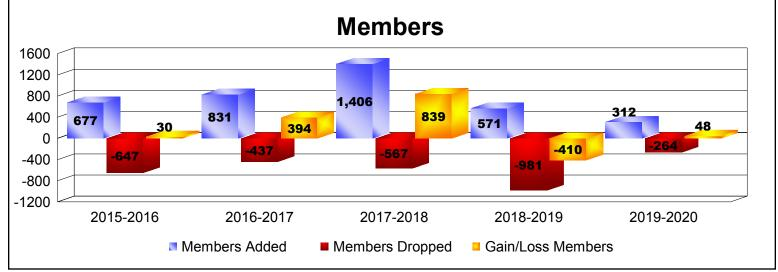
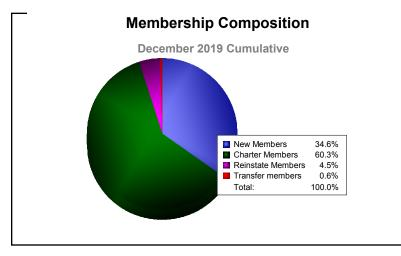
District 318 A

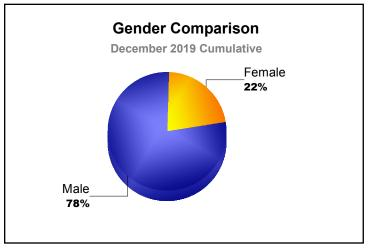
As of December 2019 Cumulative

Year	New Clubs	Dropped Clubs	Gain/ Loss Clubs	New Members	Charter Members	Reinstate Members	Transfer Members	Total Member Added	Total Members Dropped	Gain/ Loss Members
2015-2016	5	-7	-2	478	161	37	1	677	-647	30
2016-2017	4	-4	0	668	111	44	8	831	-437	394
2017-2018	12	-4	8	1084	292	28	2	1406	-567	839
2018-2019	7	-5	2	339	188	42	2	571	-981	-410
2019-2020	8	-4	4	108	188	14	2	312	-264	48
Average	7	-5	2	535	188	33	3	759	-579	180









MBR0065 Page 1 of 1 1/6/2020 4:34:14AM